



Disclaimer

This presentation has been prepared by Augmentum Fintech Management Limited ("Augmentum"), which is authorised and regulated by the United Kingdom Financial Conduct Authority, for information and discussion purposes only and should not be considered to be an offer or solicitation of an offer to buy or sell shares in the capital of Augmentum Fintech plc (the "Company"). In particular, this document does not constitute an offer to sell, or the solicitation of an offer to acquire or subscribe for shares in the capital of the Company in any jurisdiction where to do so would be unlawful. The information in this presentation has not been fully verified and is subject to material revision and further amendment without notice.

This presentation has not been approved by an authorised person in accordance with section 21 of the Financial Services and Markets Act 2000. As such this document is being made available only to and is directed only at: (a) persons outside the United Kingdom; (b) persons having professional experience in matters relating to investments falling within Article 19(5) of the Financial Services and Markets Act 2000 (Financial Promotion) Order 2005 (the "Order"); or (c) high net worth bodies corporate, unincorporated associations and partnerships and trustees of high value trusts as described in Article 49(2) (A) to (C) of the Order, and other persons to whom it may otherwise lawfully be communicated (all such persons together being referred to as "relevant persons"). Any failure to comply with these restrictions constitutes a violation of the laws of the United Kingdom. The distribution of this presentation in or to persons subject to the laws of other jurisdictions may be restricted by law and persons into whose possession this document comes should inform themselves about, and observe, any such restrictions. Any failure to comply with these restrictions may constitute a violation of the laws of the relevant jurisdiction.

This presentation does not constitute or form any part of, and should not be construed as, an offer or invitation or other solicitation or recommendation to purchase or subscribe for any securities. No reliance may be placed for any purpose whatsoever on the information, representations or opinions contained in this document, and no liability is accepted for any such information, representations or opinions. This document does not constitute either advice or a recommendation regarding any securities. Any persons who is any doubt about the subject matter of this presentation should consult a duly authorised person.

None of the Company, Augmentum or any other persons makes any guarantee, representation or warranty, express or implied, as to the accuracy, completeness or fairness of the information and opinions contained in this document, and none of the Company, Augmentum or any other person

accepts any responsibility or liability whatsoever for any loss howsoever arising from any use of this document or its contents or otherwise arising in connection therewith.

In preparing this presentation, Augmentum has relied upon and assumed, without independent verification, the accuracy and completeness of all information available from public sources or which was otherwise reviewed by Augmentum. The information presented in this document may be based upon the subjective views of Augmentum or upon third party sources subjectively selected by Augmentum. Augmentum believes that such third party sources are reliable, however no assurances can be made in this regard.

Neither this presentation nor its contents may be distributed, published or reproduced, in whole or in part, by you or any other person for any purpose. In particular, neither this presentation nor any copy of it may be: (i) taken or transmitted into the United States of America; (ii) distributed, directly or indirectly, in the United States of America or to any US person (within the meaning of regulations made under the Securities Act 1933, as amended); (iii) subject to certain exceptions, taken or transmitted into Canada, Australia, New Zealand or the Republic of South Africa or to any resident thereof; or (iv) taken or transmitted into or distributed in Japan or to any resident thereof. Any failure to comply with these restrictions may constitute a violation of the securities laws or the laws of any such jurisdiction. The distribution of this document in other jurisdictions may be restricted by law and the persons into whose possession this document comes should inform themselves about, and observe, any such restrictions.

The value of investments and the income from them can fall as well as rise. An investor may not get the amount of money he/she invests. Past performance is not a guide to future performance.

By accepting this document or by attending any presentation to which this document relates you will be taken to have represented, warranted and undertaken that: (i) you are a relevant person; (ii) you have read and agree to comply with the contents of this disclaimer; and (iii) you will treat and safeguard as strictly private and confidential all the information contained herein and take all reasonable steps to preserve such confidentiality.

- Investment summary
- March FY 2020 results highlights
- Portfolio update
- Market update
- Outlook

Summary

- The Augmentum portfolio of 18 companies is well diversified across fintech verticals and has shown resilience during the Covid-19 pandemic
- As at 31st Mar-20 we delivered an increase of 6.5p in NAV per share versus 31st Mar-19, with an unrealised annualised IRR of 18% on invested capital since inception
- We remain a highly selective investor, and often the preferred choice for leading fintechs; we welcomed 3
 exceptional companies to the portfolio in FY20 and strengthened existing portfolio positions through followon investments
- We believe the opportunity in fintech remains nascent; accelerated digitisation driven by the Covid-19 pandemic will drive fintech adoption creating additional near-term opportunities for the sector
- Public market investors have limited opportunity to gain exposure to high quality fintech assets across all stages; in 2019 <5% of fintech exits occurred through IPO

We offer rare access to unquoted fintech companies

Augmentum invest in fintech companies with the potential to transform the global financial services industry

Our approach



We invest in high-growth, unquoted fintech companies, many of which are staying private for longer



Our listed structure offers public market investors access to private market returns



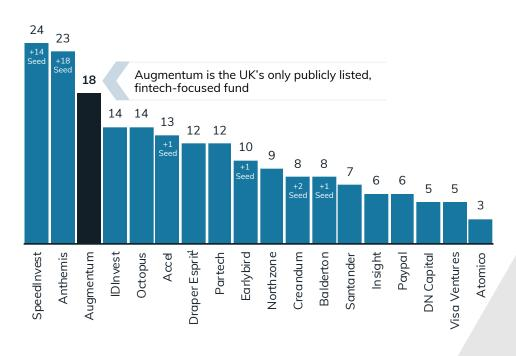
With unwavering focus on the fintech we are a value-add partner with sector expertise and a broad network



Our portfolio is diversified across fintech and has shown resilience in the face of the Covid-19 Pandemic

We have built one of the largest fintech portfolios in Europe

Direct Active European Series A+ Fintech Investments, #



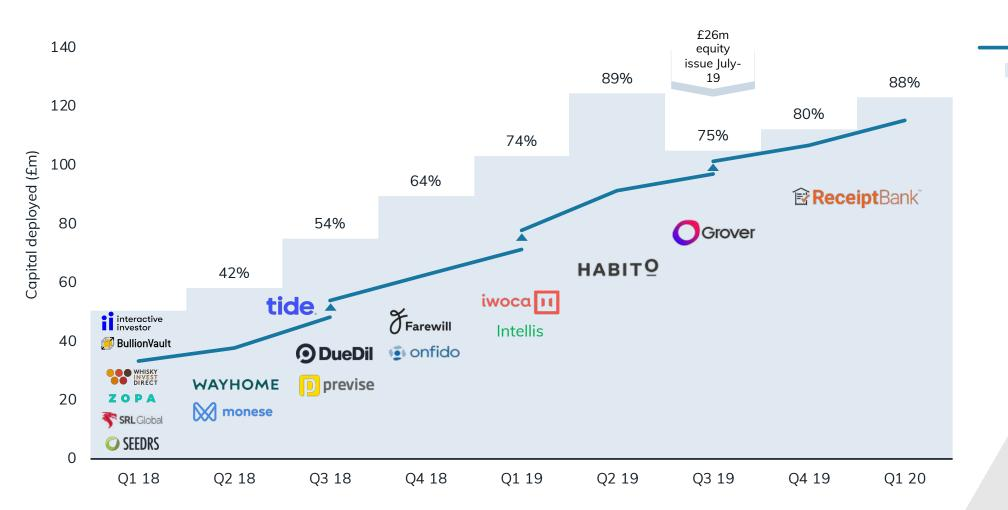
 $Source: Investor\ Websites, Tracxn, Pitchbook, accessed\ 01/07/2020.$

^{1.} Draper Esprit investment in Earlybird evaluated as a single active investment

The portfolio stands at 18 companies with steady deployment of capital since IPO in 2018

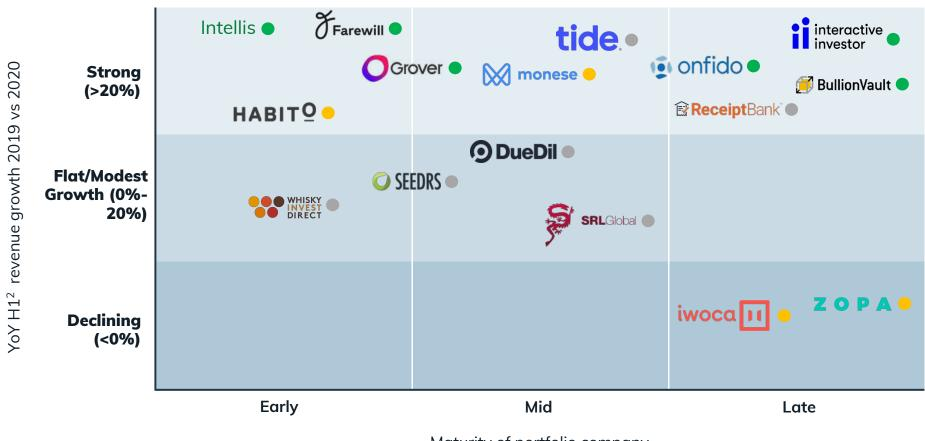
Capital deployed (£m)

Capital deployed (%)



Our diversified portfolio has shown resilience despite the challenges brought about by Covid-19

Year on year revenue growth of portfolio companies by maturity¹, 2019H1-2020H1, %



Covid market sentiment on the area in which the company operates

- Favourable
- Neutral
- Impacted

Maturity of portfolio company

- Investment summary
- March FY 2020 results highlights
- Portfolio update
- Market update
- Outlook

Financial & operational highlights

Year ended 31st March 2020

AUGM PLC

+18% Unrealised annualised IRR on invested capital

Portfolio

>£400m Equity raised by portfolio

+6.5p NAV per share increase to 116.1p







£33m Capital deployed

Portfolio recognised with numerous industry awards

+59% Gross Portfolio Value









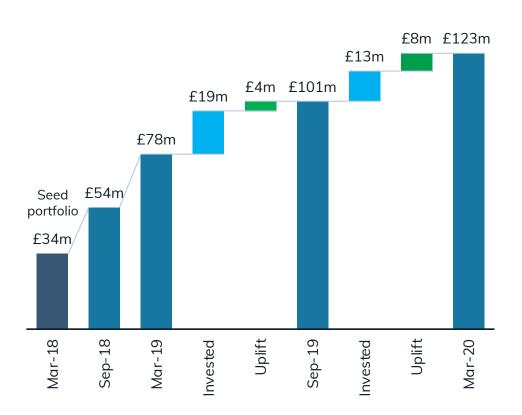


Post-year end

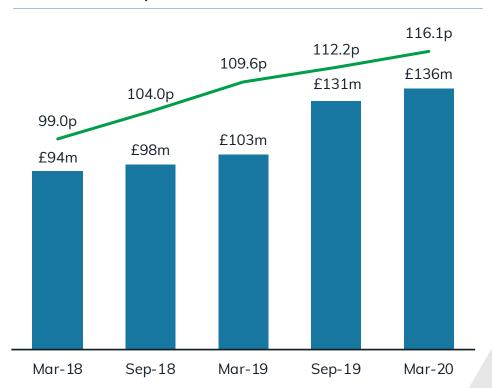
Entry to the FTSE All Share

Gross portfolio value and NAV progression

Gross Portfolio Value, 31st March 2018-20



NAV and NAV per share, 31st March 2018-20

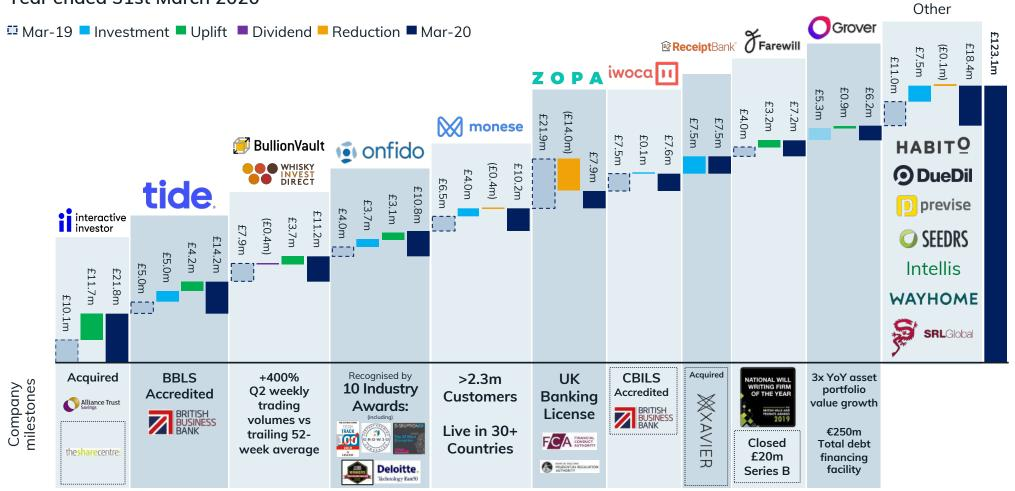


Capital deployment during the year



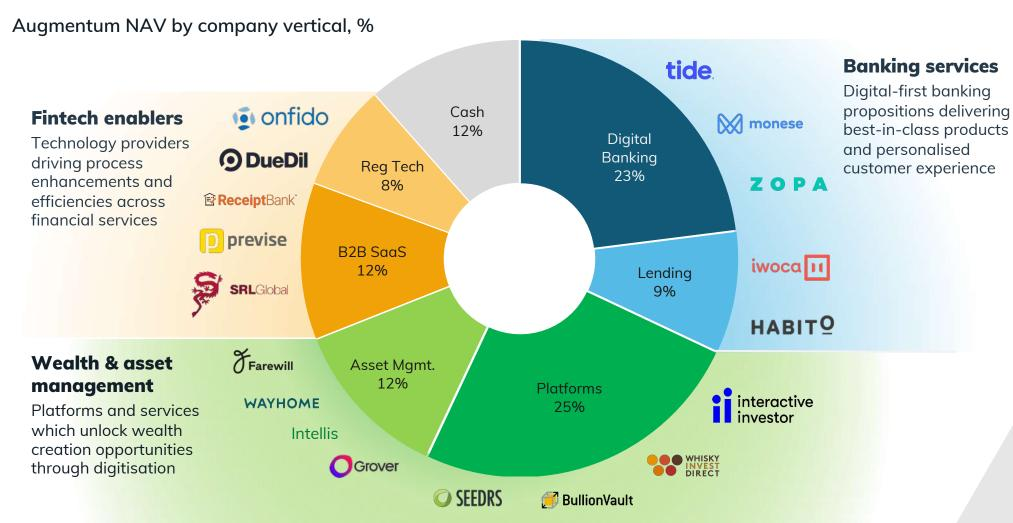
Portfolio valuation changes

Year ended 31st March 2020



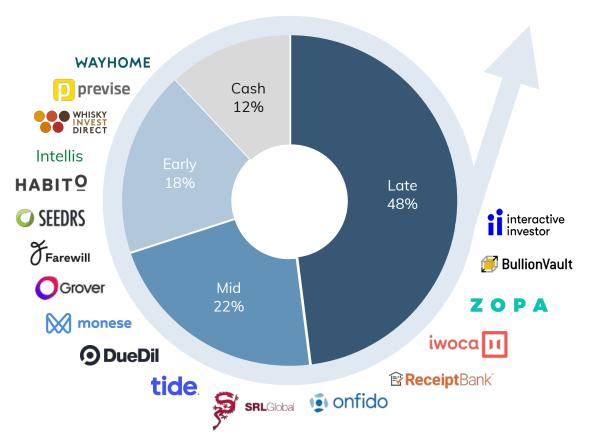
- Investment summary
- March FY 2020 results highlights
- Portfolio update
- Market update
- Outlook

The Augmentum portfolio is diversified across key fintech verticals



Our portfolio is balanced across stages of maturity

Augmentum NAV by company stage, %



18 portfolio companies

Value weighted towards later stage

Building a solid exit pipeline

Clear path to liquidity

Top 10 holdings



- Interactive Investor is an online trading and investment platform and is now the second largest digital broker in the UK with AUM of >£36 billion
- Interactive Investor announced the acquisition of Alliance Trust Savings and Share PLC

Joined Portfolio	Invested	Value	NAV/ Cash	IRR
Mar-18	£3.2m	£21.8m	6.9x	160%

tide.

- Tide is building a modern business banking platform that gives time back to the people who work for themselves
- Founded in 2015, Tide now has 130,000+ customers representing 3% market share of UK SME banking
- Tide was awarded a £60 million RBS Banking Competition remedies Grant in February 2019

Joined Portfolio	Invested	Value	NAV/ Cash	IRR
Jul-18	£9.0m	£14.2m	1.6x	48%





- BullionVault is a physical gold and silver market for private investors online
- WhiskeyInvestDirect provides retail investors with access to maturing whisky as an asset class (WhiskeyInvestDirect is a subsidiary of BullionVault)
- In Q2 BullionVault saw trading volumes increase almost 400% on the previous 52-week average

Joined Portfolio	Invested	Value	NAV/ Cash	IRR
Mar-18	£8.4m	£11.2m	1.4x	18%

Top 10 holdings



- Onfido's Al-based technology assesses whether a user's government-issued ID is genuine or fraudulent, and then compares it against their facial biometrics
- Onfido has seen a 40% increase in sales in Q2, with 22% of that driven by new customer demand
- In April 2020 Onfido raised \$100m in a funding round led by US investor TPG

monese

- Monese is a leading European neobank
- Initially launched in the UK in 2015, it is now active in 30+ countries across Europe and allows customers to receive salary, deposit cash, send money abroad and spend globally
- ~60% of incoming funds are from salary payments with \$5bn+ per year moving through Monese accounts

ZOPA

- Zopa built the first peer-to-peer lending company to give people access to simpler, better-value loans and investments
- The company has generated positive returns for platform investors every year and their proprietary technology has contributed to their leading digital acquisition position
- In 2020 Zopa received a full UK banking licence after raising investment of £140m

Joined Portfolio	Invested	Value	NAV/ Cash	IRR
Dec-18	£7.7m	£10.9m	1.4x	49%

Joined Portfolio	Invested	Value	NAV/ Cash	IRR
May-18	£9.3m	£10.2m	1.1x	8%

Joined Portfolio	Invested	Value	NAV/ Cash	IRR
Mar-18	£18.5m	£7.9m	0.4x	(34)%

Top 10 holdings

iwoca

- iwoca uses awardwinning technology to disrupt small business lending across Europe
- They offer short-term loans of up to £20,000 to SMEs across the UK, Germany and Poland
- iwoca was awarded £10m from the Banking Competition Remedies' Capability and Innovation Fund (CIF) in August 2019

Joined Portfolio Invested Value NAV/ Cash IRR
Jan-19 £7.6m £7.6m 1.0x -

ReceiptBank

- Receipt Bank was founded in 2010 out of frustration from the amount of time and money lost in forgotten expenses, receipts and weekends spent sorting through paperwork
- Receipt Bank operates in six markets (UK, US, Canada, Australia, South Africa and France) and processes 2 million documents every week

Joined Portfolio Invested Value NAV/ Cash IRR
Jan-20 £7.5m £7.5m 1.0x -

Farewill

- Farewill is a digital, all-inone financial and legal services platform for dealing with death and after-death services
- 68% of target consumers currently don't have a will, and 90% have no financial planning
- In June 2020 Farewill raised a £20m Series B led by Highland Europe



- Grover sits at the intersection of retail and finance offering a simple monthly subscription service for technology products
- Founded in 2015, Grover has >60,000 active subscriptions with a total financing volume of €298m to date

Joined Portfolio	Invested	Value	NAV/ Cash	IRR
Nov-18	£4.0m	£7.2m	1.8x	56%

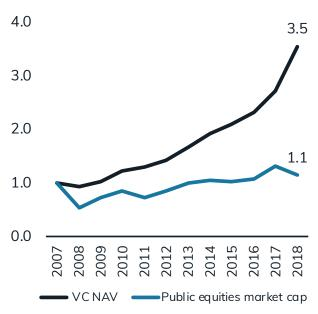
Joined Portfolio Invested Value NAV/ Cash IRR
Sep-19 £5.3m £6.3m 1.2x 38%

- Investment summary
- March FY 2020 results highlights
- Portfolio update
- Market update
- Outlook

Venture investment has outperformed public markets since 2007 with **European VC and fintech delivering compelling returns**

Venture backed companies have appreciated 3.5x since 2007, outpacing public equities

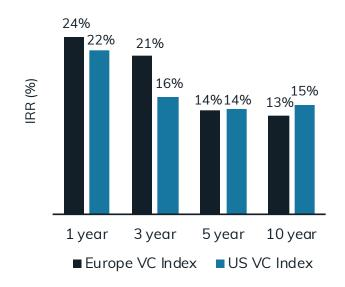
Public equities and VC Net Asset Valuations 2007-18 indexed to 2007



1. Net asset value (NAV) = AUM less dry powder. Total market cap. Covers companies listed Source: Pregin Global Venture Capital Perspectives 2019; World Bank Dataset

European VC performance matches or outperforms US VC

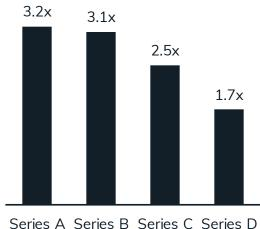
Horizon pooled return (net) by fund index, as of Q2 2019



Source: Cambridge Associates: State of European Tech 2019

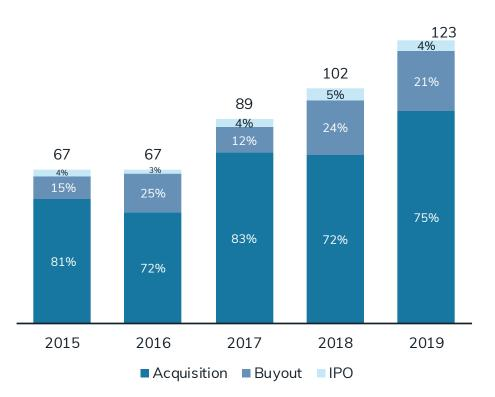
Fintech companies are delivering the biggest returns for investors, particularly at the early stages

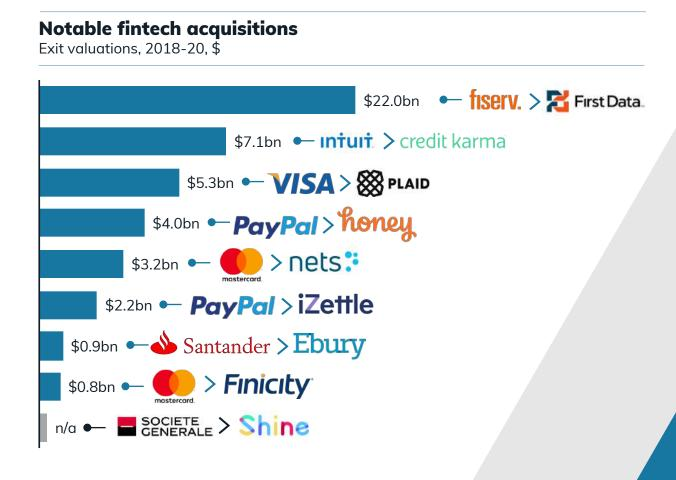
Multiple of fintech VC adjusted annualised return compared to Tech VC adjusted annualised return by stage



The majority of the most valuable fintechs will never reach public markets

Less than 5% of fintech exits in the past 5 years have come through IPO



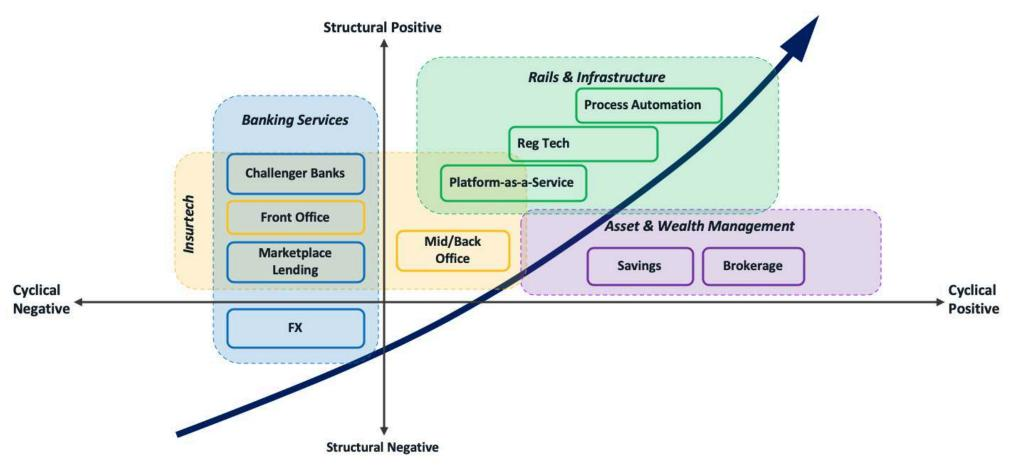


Source: Pitchbook.

Source: Company press releases

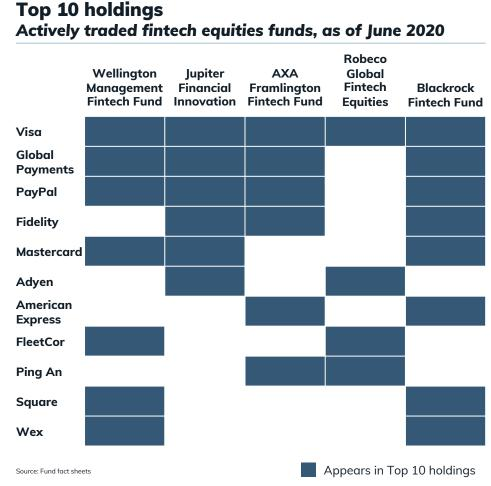
The fintech sector will likely be a beneficiary of accelerated digital adoption following the Covid-19 pandemic

Outlook for fintech verticals during Covid-19 lockdown & recovery period

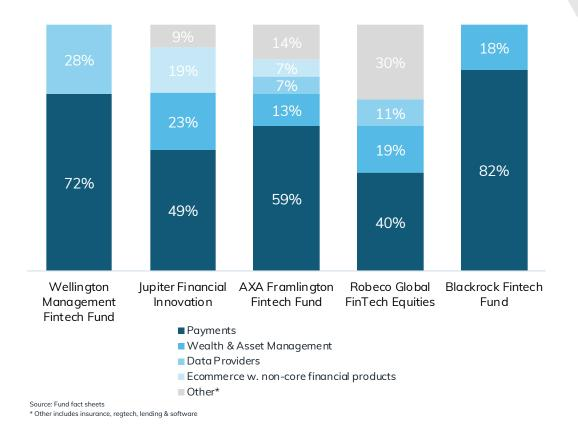


^{1.} Additional commentary and analysis of the impact of Coronavirus on fintech detailed in the thought piece 'Eintech in the Eye of the Storm' published in May 2020

Actively managed public fintech equities funds lack true differentiation and offer exposure to a similar group of stocks



Concentration of Top 10 holdings by fintech vertical Actively traded fintech equities funds, as of June 2020



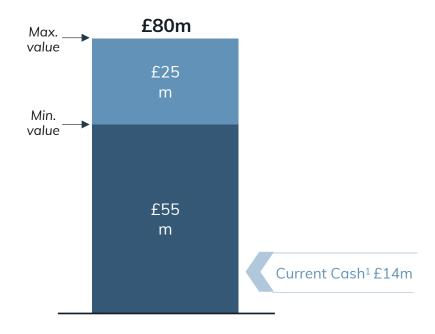
- Investment summary
- March FY 2020 results highlights
- Portfolio update
- Market update
- Outlook



We have a strong pipeline of compelling investment opportunities alongside a fast maturing portfolio

We have a near-term pipeline of between £55m-£80m

Qualified investment opportunities at 31st March 2020, £m



Opportunities & execution strategy in light of Covid-19

- We will continue to invest where we have high conviction and our stringent investment criteria are met
- A general 'flight to quality' creates additional competition for exceptional deals; we will leverage our 'value-add' as a specialist fund to secure investment in the best companies
- The current climate will create opportunities for 'special situation' investments; our structure will allow us to act through investment where we identify favourably priced opportunities

Summary & outlook

FY20 in review

- Despite significant macro economic challenges due to Covid19, FY20 has been a good year of progress for the fund
- We have achieved an increase of 6.5p in NAV per share and an unrealised annualised IRR on invested capital since inception of 18%
- We have invested in three exceptional companies taking the portfolio size to 18 companies
- Our profile as one of Europe's pre-eminent fintech investors continues to gain traction

FY21 & beyond

- We will continue to invest in exceptional European fintech businesses where we have high conviction
- Our portfolio continues to mature with one of our key objectives for 2021 to deliver a material exit
- The opportunity for fintech remains nascent, with the sector set to benefit from structural trends accelerated by the Covid-19 pandemic; as a sector specialist we are optimally placed to identify outstanding and convert compelling investment opportunities
- Public market investors continue to have a limited pool of investment opportunities to gain exposure to fintech companies. Global fintech funds focusing on "public equities" often hold the same basket of incumbent payment companies



